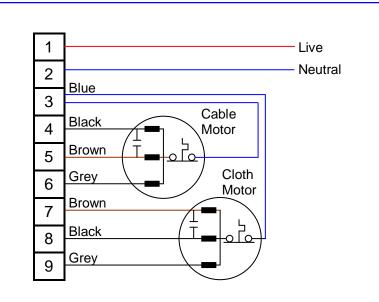
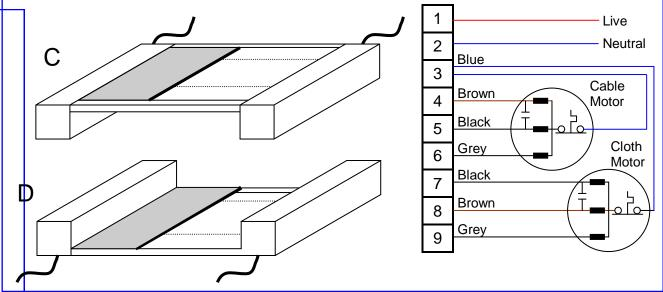




### 1 FTS by 2 or more wired in Switches

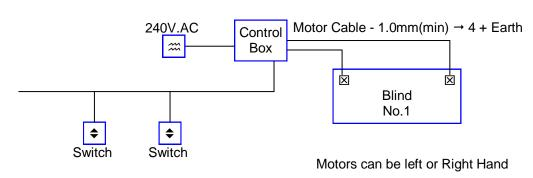
#### Black and Brown identification & connection

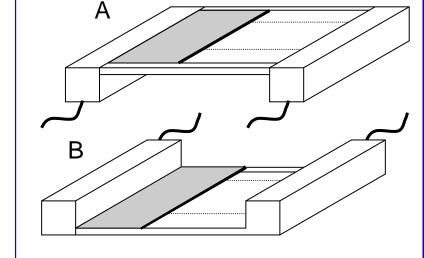




# Tip:

- Always make sure the control box is accessible for setting up the blind and for future maintenance (fitting the control box so it is inaccessible when the blind is closed is not a good idea).
- When 2 or more blinds are operated from the same switch, ensure you can isolate one when working on the other.







## 1 FTS by 2 or more wired in Switches

# Black and Brown identification & connection

